
# Hifive

Design by Rudi Wulff

User manual ENG) D Gebrauchsanweisung F Mode D'emploi NO

Bruksanvisning



Northern

#### Warnings

- 1. Indoor use only.
- 2. Be careful when unwrapping the product, not to damage the surface.
- 3. Use a clean and smooth underlay during the installation to avoid damages and scratches on the furniture and floor.
- 4. Make sure to tighten screws well during installation.
- 5. We recommend to fix all cabinets to the wall with correct screws and screwcups. This is a safety measure to avoid the furniture from tipping over.
- 6. Do not sit on the furniture.
- 7. Do not place really heavy or sharp items directly on the surface.
- 8. Avoid placing your wooden furniture in direct sunlight, strong heat or humid environment as it may affect the colour of the wood.

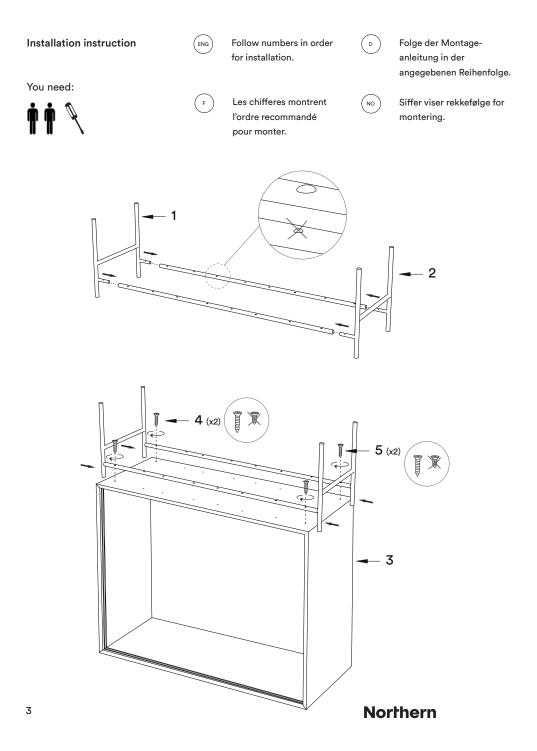
#### Care and cleaning instructions

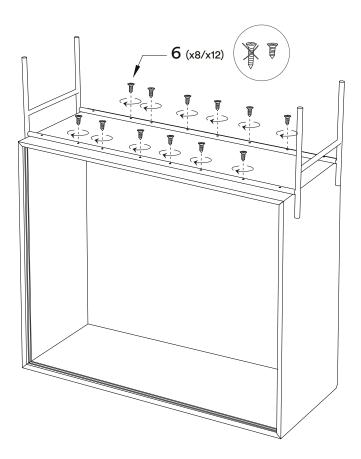
- 1. Wipe spills and stains immediately.
- 2. Clean using a soft, dry cotton cloth.
- 3. <u>Wood:</u>

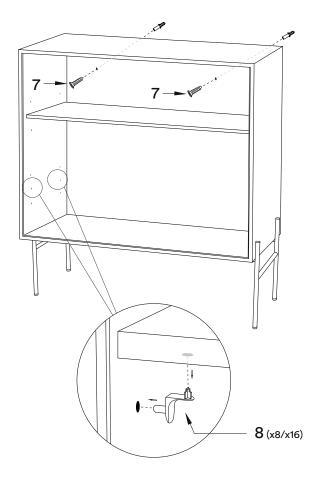
If a deeper clean is required, a cotton cloth moistened with lukewarm water can be used. Wipe the surface in the direction of the wood. Afterwards wipe the surface with a dry cotton cloth to remove any moisture that may damage the wood. <u>*Glass:*</u>

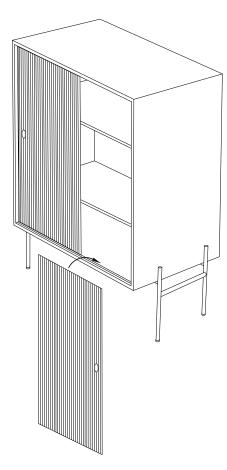
A cotton cloth can be used together with a glass cleaner if necessary. Always dry off any residue with a clean cotton cloth.

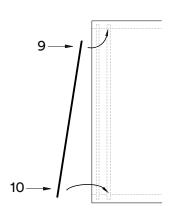
- 4. Avoid applying strong cleaning agents as it may damage the material surface.
- 5. If the glass doors are slow or difficult to open or close, apply a small amount of hard candle wax inside the bottom door sliding grooves.

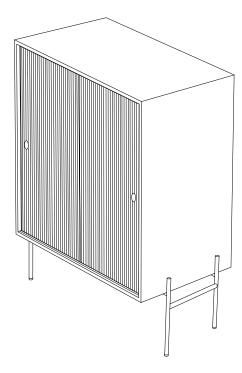


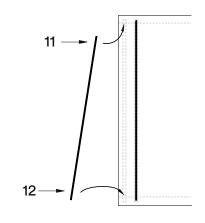












### Contact info

Northern.no AS Bygdøy allé 68 0265 Oslo Norway Phone: +47 40 00 70 37 Email: post@northern.no Web: northern.no

Facebook: Northern.no Instagram: northern.no More information about our products and updated user manuals are available on our website.

## Northern