

Design by Rudi Wulff 
 ENG
 User manual

 D
 Gebrauchsanweisung

 F
 Mode D'emploi

 NO
 Bruksanvisning





Northern

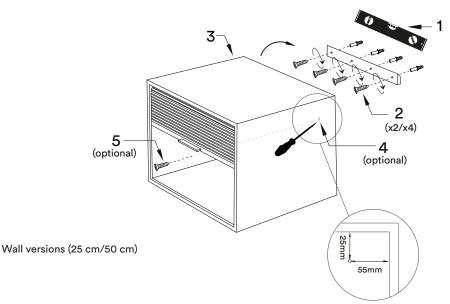
## Hifive slim wall

### Warnings

- 1. Indoor use only.
- 2. Be careful when unwrapping the product, not to damage the surface.
- 3. Use a soft underlay during the installation to avoid damages and scratches on the furniture and floor.
- 4. Make sure to tighten screws well during installation.
- 5. Drilling of holes when fixing the boxes to each other leaves permanent marks. Make sure to choose how to place the boxes in advance.
- 6. Use correct screws and screwcups for installation on wall. Since different materials demand different standards, these parts are not included.
- 7. Do not sit on this furniture.
- 8. Do not place really heavy or sharp items directly on the surface.
- 9. Avoid placing your wooden furniture in direct sunlight, strong heat or humid environment as it may affect the colour of the wood.

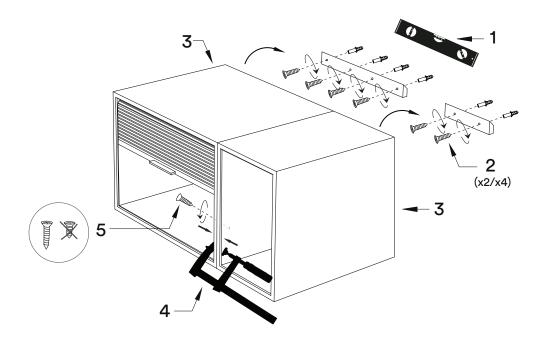
### Care and cleaning instructions

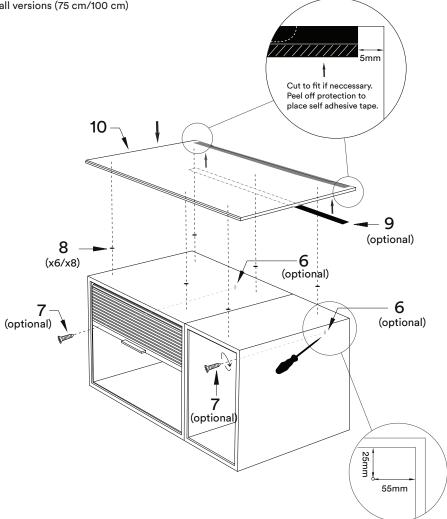
- 1. Wipe spills and stains immediately.
- 2. Clean using a soft, dry cotton cloth.
- If a deeper clean is required, a cotton cloth moistened with lukewarm water can be used. Wipe the surface in the direction of the wood. Afterwards wipe the surface with a dry cotton cloth to remove any moisture that may damage the wood.
- 4. Avoid applying strong cleaning agents as it may damage the surface.
- 5. If the tambour sliding door is slow or difficult to open or close, apply a small amount of hard candle wax inside the door grooves.





Wall versions (75 cm/100 cm)





### Contact info

Northern.no AS Bygdøy allé 68 0265 Oslo Norway

Phone: +47 40 00 70 37 Email: post@northern.no Web: northern.no

Facebook: Northern.no Instagram: northern.no

More information about our products and updated user manuals are available on our website.

# Northern